# The State of Early Childhood Education in Texas Borderplex/El Paso

October 2024 Texas Tour

# children atRisk

nation and the state of the

## **Our Mission**



#### CHILDREN AT RISK serves as a

catalyst for change to improve the quality of life for children through strategic research, public policy analysis, education, collaboration, and advocacy.

### **CHILDREN AT RISK - ECE Team**



Mandi Kimball Chief Government Affairs Officer



Kim Kofron Senior Director of Education



**Lyn Lucas** Assoc. Director of Early Childhood Education



Susannah Young Senior Assoc. Director of PreK-12 Education

children atRisk



Martha Gonzales Assoc. Director of Early Learning Quality Network



**Neomi Fletcher** Asst. Director of Early Childhood Education



**Jenn Meier** Asst. Director, Center for Social Measurement and Evaluation

#### Prenatal-to-Three Collaborative





#### Sign up for the <u>Texas PN3 Newsletter</u>

# Child Care Property Tax Relief

#### **Cities Adopted**

- City of Austin
- City of Denton
- City of Dallas
- City of Fort Worth
- City of Houston

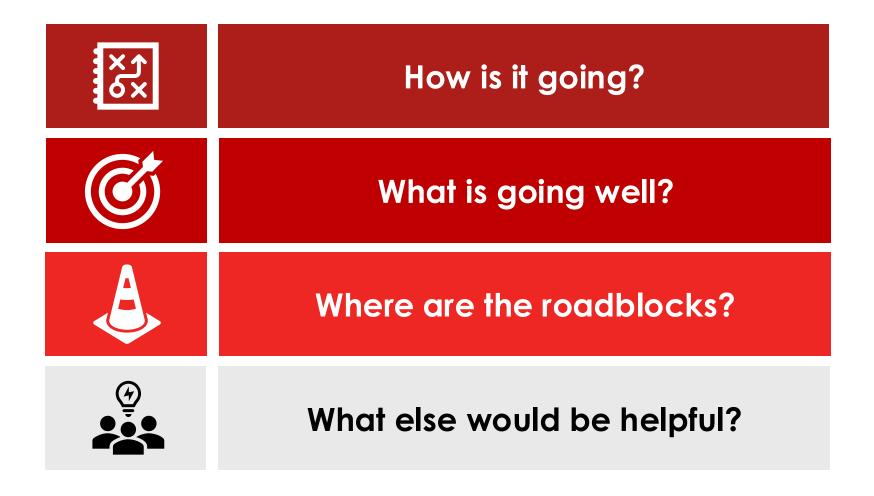
- City of Arlington
- City of Kyle
- City of Weslaco
- City of Waxahachie
- City of El Paso
- City of San Antonio

- **Counties Adopted**
- Aransas County
- Dallas County
- Bexar County
- El Paso County
- Hays County
- Travis County
- Harris County

- Andrews County
- Jefferson County
- Knox County
- Milam County
- Potter County
- Tarrant County
- Medina County



### **Child Care Property Tax Relief**





#### Child Care Deserts Data




1 in 10 children in America live in Texas

**2.3M** children under the age of 6 lives in Texas

1 in 10 children under6 with low-income,working parents livein a child care desert




# The Texas Early Childhood Ecosystem



ACCESS | 44% of all zip codes in Texas qualify as child care deserts for low-income children, meaning that 3x more children live in the zip code than the number of available child care slots. Children deserve equitable access to safe care that supports their health, learning, and development.

**FAMILIES** | In Texas, caring for an infant and toddler can cost 10-50% of many working families' annual earnings. According to federal recommendations, child care should cost no more than 7% of a family's income. Families need affordable care in their communities to be able to participate in the workforce.

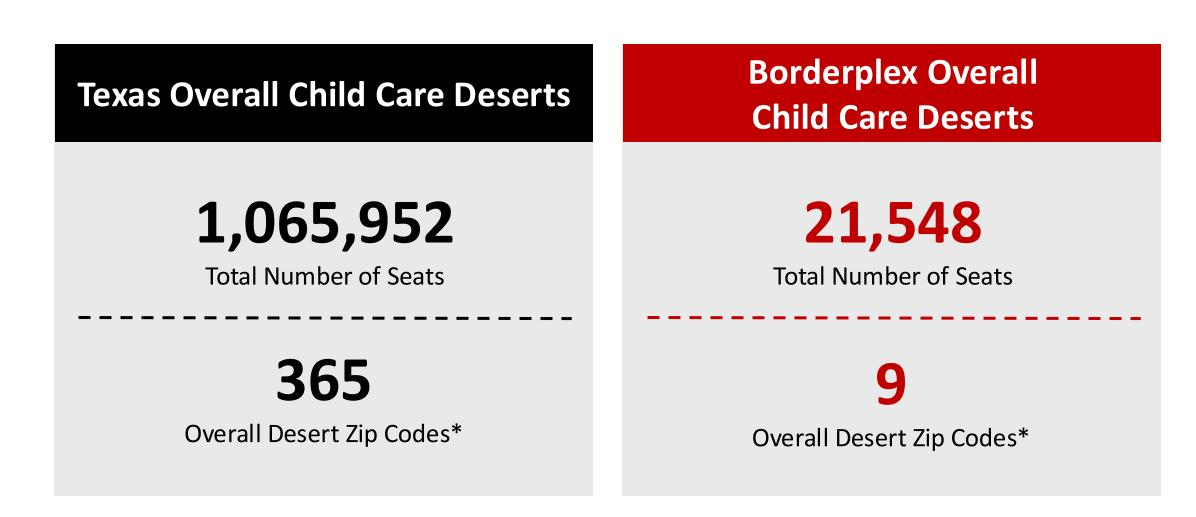




**EDUCATORS** | According to the US Department of Treasury, **more than half qualify for at least one form of public assistance.** Early Childhood Educators deserve a living wage.



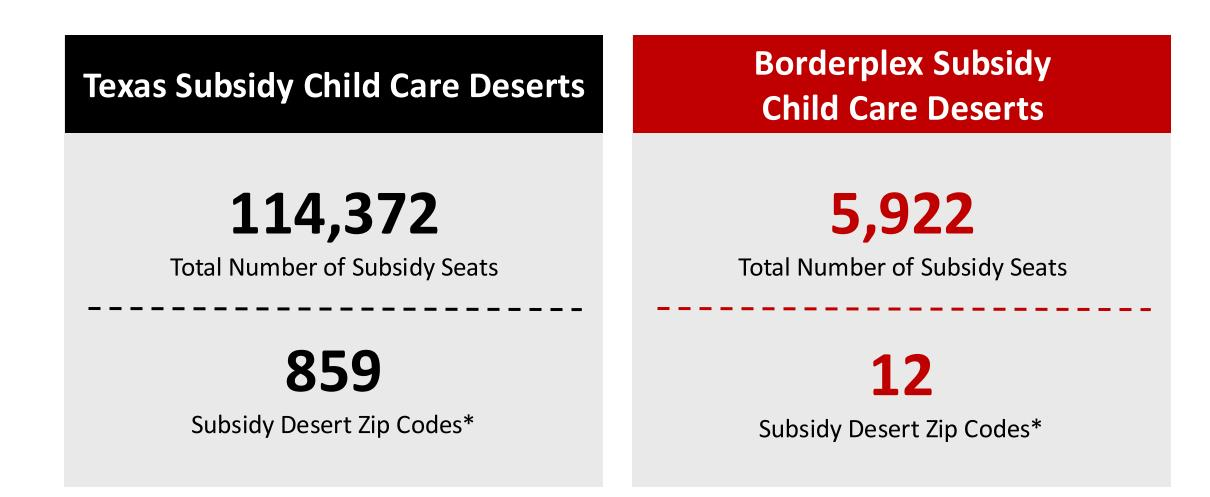
### **Overall Child Care Deserts**





\*Out of 1,933 total zip codes in Texas

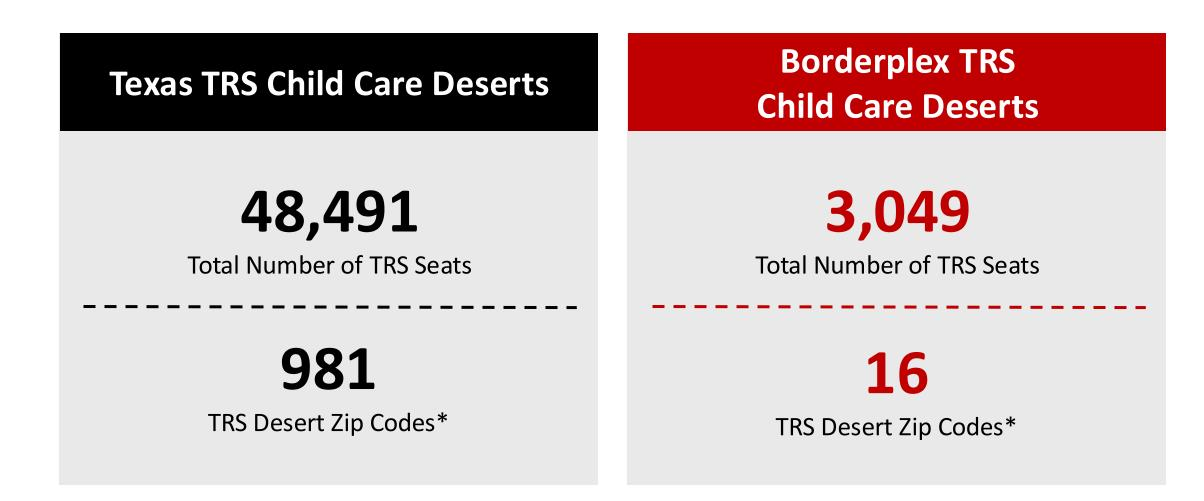
### **Subsidy Child Care Deserts**





\*Out of 1,933 total zip codes in Texas

### **TRS Child Care Deserts**

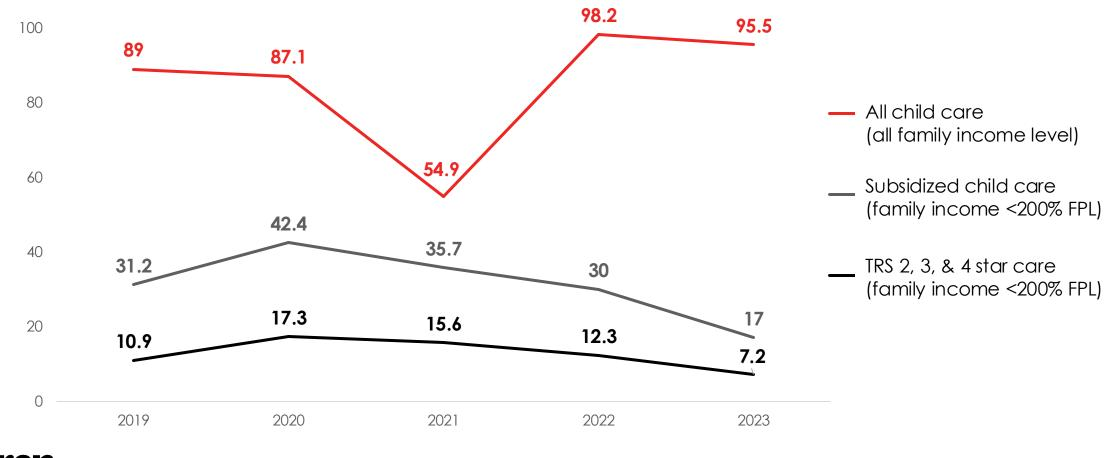




\*Out of 1,933 total zip codes in Texas

### The Last 5 Years of Child Care Deserts in Texas

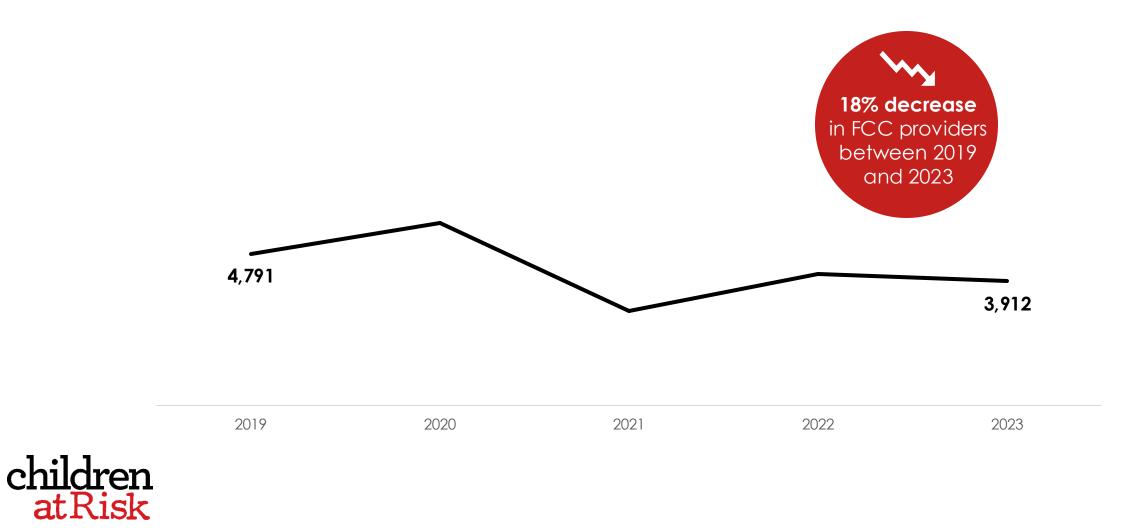




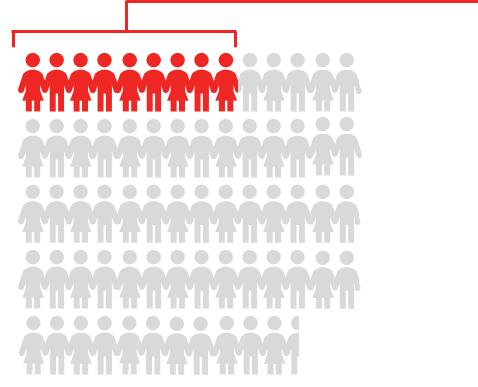


### **Family Child Care Homes**

Registered and Licensed Family Child Care Homes, 2019-2023



### Number of Children Served with Funding versus Need



= 10,000 low-income children

children

atRisk

ages 0-5 with working parents

= children ages 0-5 served by TWC

Just over **one in ten** low-income children ages 0-5 with working parents receive subsidies for child care.

13.4%

### Child Care Funding Data



# Paving the Way to Quality

CHILDREN AT RISK IS excited to present findings from the 2024 report, Paving the Way to Quality. This milestone research highlights trends in child care funding across Texas, including updated data on Child Care Deserts and fiscal strategies by Local Workforce Development Boards.

#### Learn more at

childrenatrisk.org/pavingthewaytoquality






Analysis of Texas Local Workforce Development Board Spending & Quality Investments

SEPTEMBER 2024





# **Child Care Funding**



dren

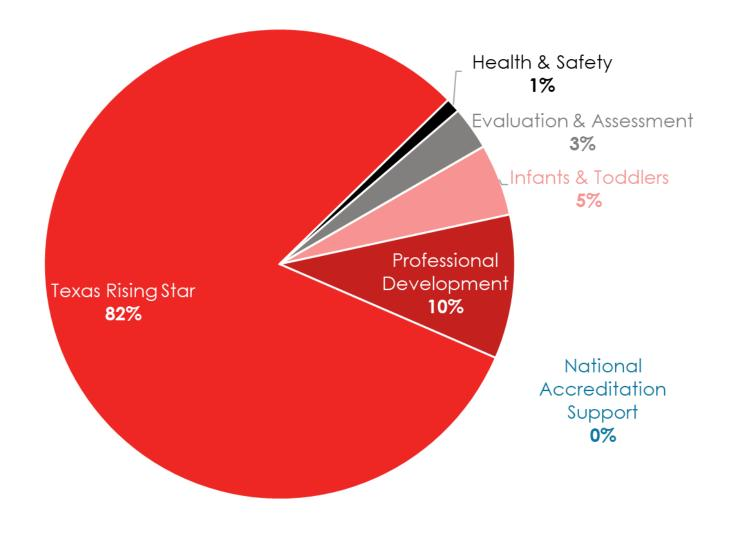
#### Federal Rules Require That:

- No less than **70%** of funds can be used for **direct care**;
- No less than **9%** for **quality initiatives**;
- No less than 3% for infants & toddlers quality initiatives; and
- No more than **5%** for **administrative activities**.

#### **Texas State Match:**

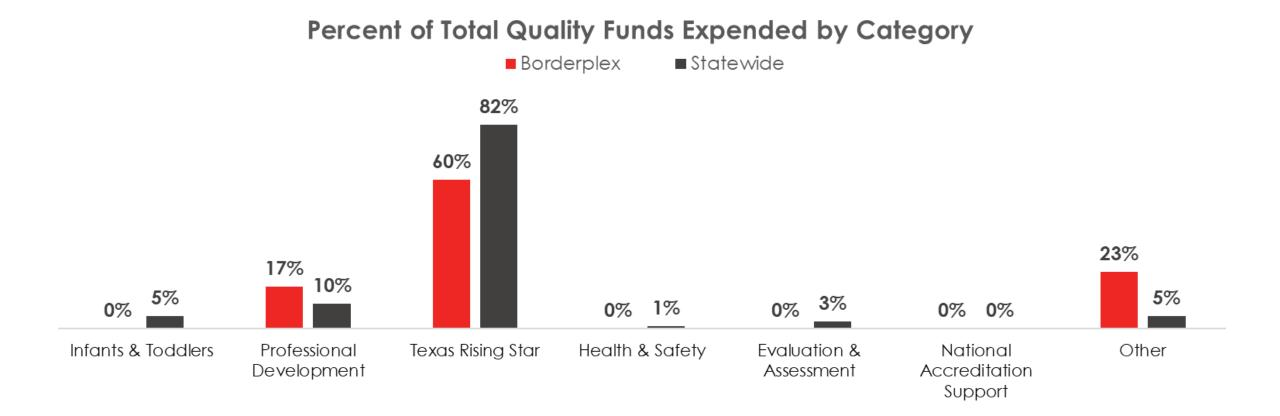
- \$34M (3%)

# **Statewide Spending of Quality Improvement Dollars**






#### **Borderplex LWDB Spending of Quality Improvement Dollars**



Out of \$656,895.14 Total Quality Dollars Spent

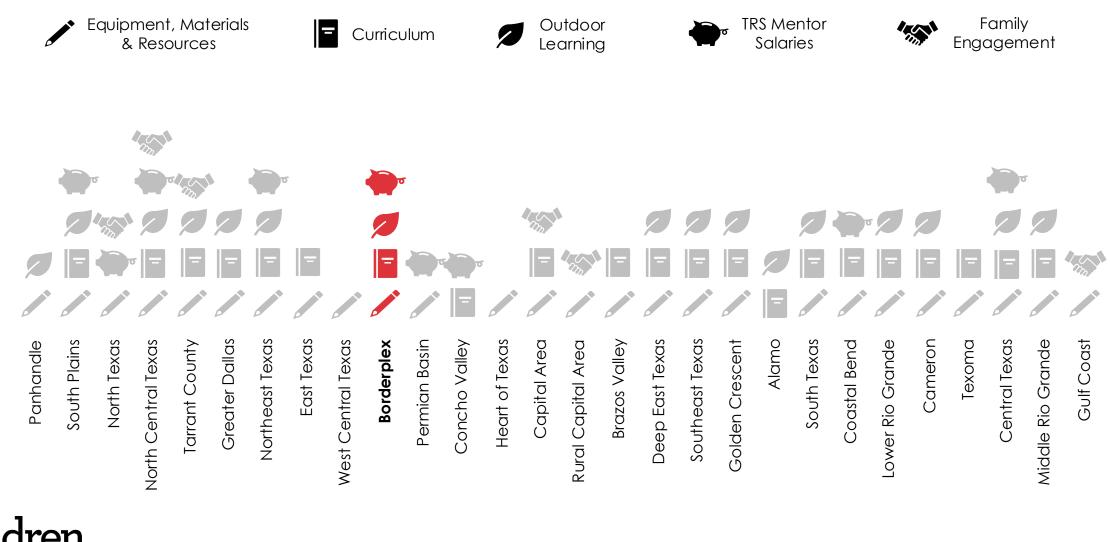


# **Statewide Spending of Quality Improvement Dollars**



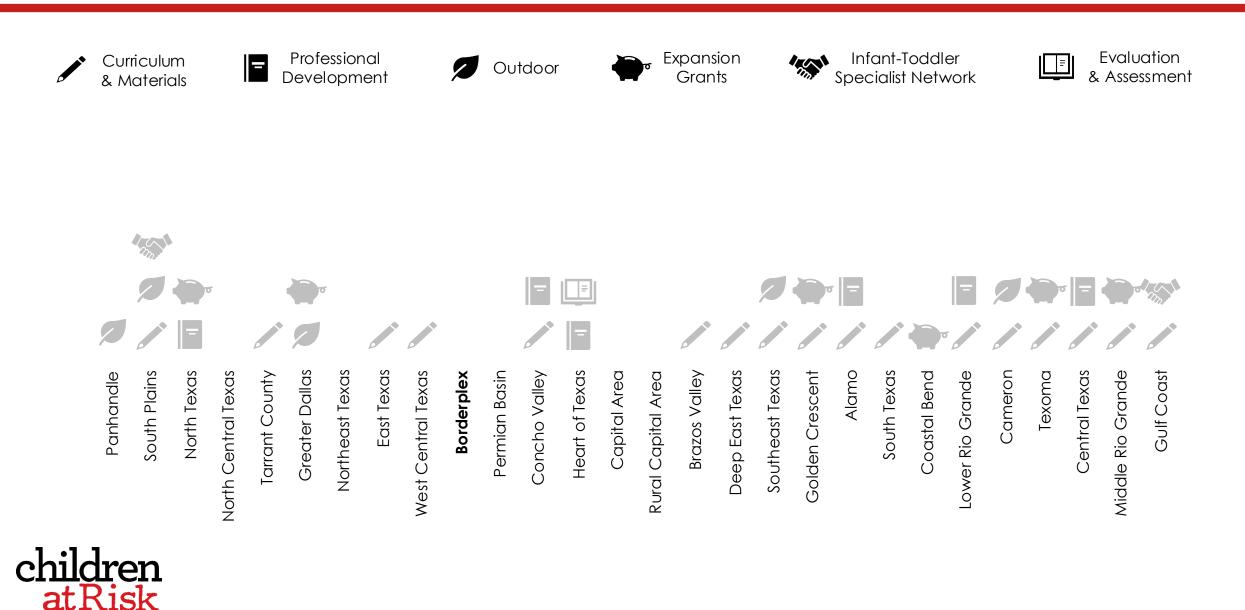


#### Statewide Spending Allocated to Texas Rising Star Supports

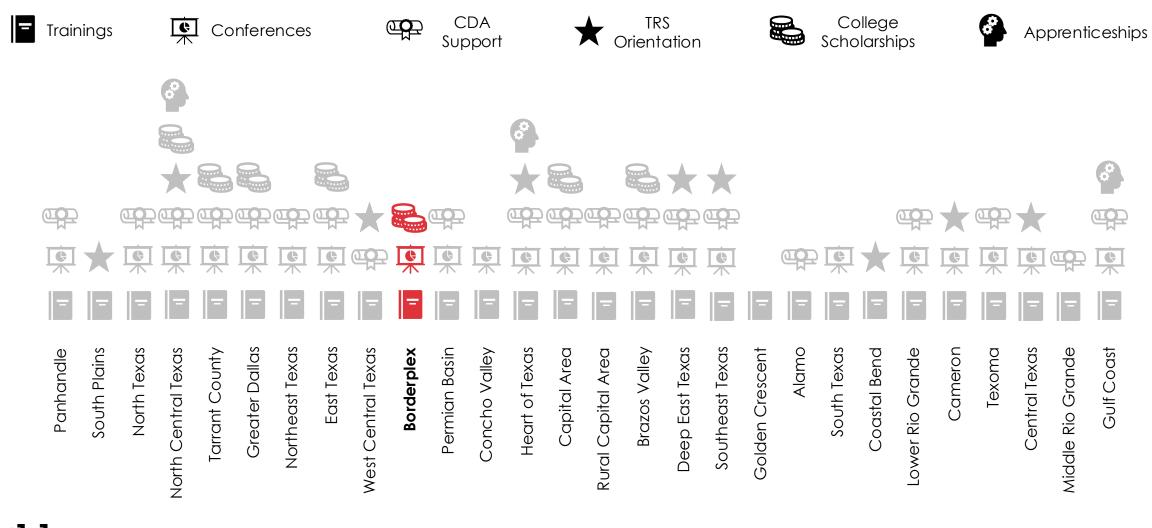




# **Statewide Spending Allocated to Infants & Toddlers**




#### **Statewide Spending Allocated to Professional Development**



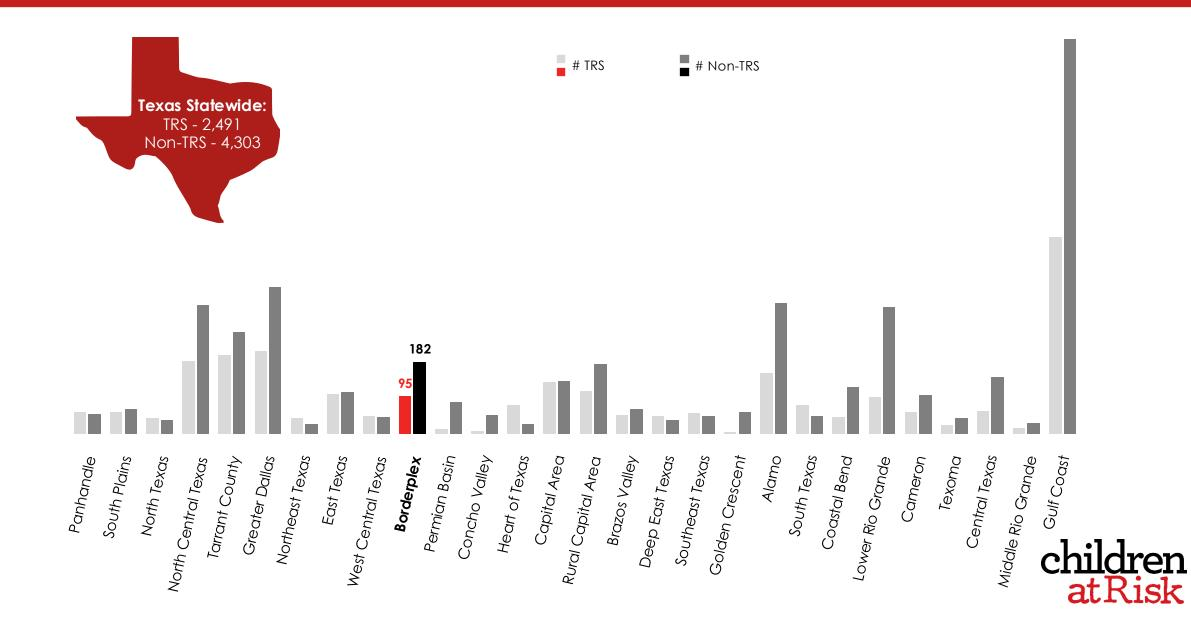


# **Statewide Spending Allocated to Other Activities**

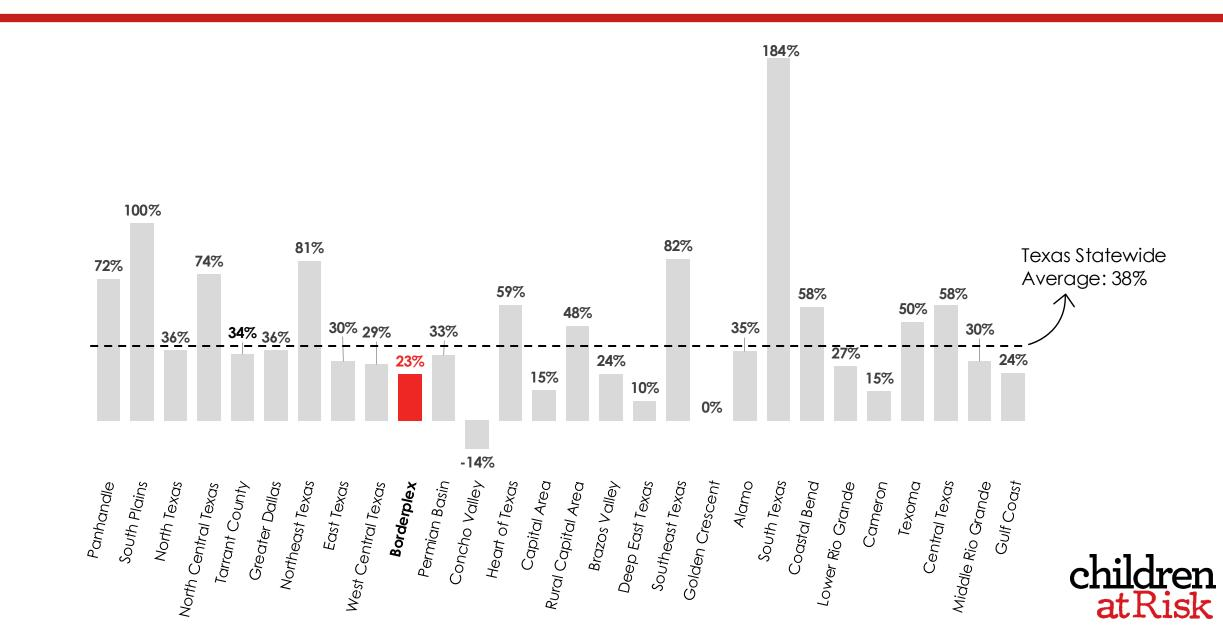




### **TRS versus Non-TRS Subsidy Providers by LWDB**



### Percent Change in TRS Participation from 2022 to 2023



# Paving the Way to Quality Recommendations

#### **Recommendations for Local Communities**



- Ensure LWDB **funds are utilized effectively** and spent on **quality improvements needed** in their communities.
- I. Consider additional local incentives to increase overall provider participation in the TRS system.
- III. Focus on **collaboration with non-traditional partners** to address service gaps and better support both center based and family child care providers.

#### **Recommendations for the Texas Legislature**



- I. Invest in child care through:
  - Reimbursement rates
  - Additional funding to serve more children (waitlist)
  - Supply Building Grants
- II. Support increase in Family Child Care providers

#### **Recommendations for Texas Workforce Commission**



- I. Enhance consistency and transparency by **improving guidelines and resource allocation** for LWDBs.
- **II. Promote statewide collaboration** by encouraging LWDBs to share best practices and work together to improve quality and access.



# Paving the Way to Quality

CHILDREN AT RISK IS excited to present findings from the 2024 report, Paving the Way to Quality. This milestone research highlights trends in child care funding across Texas, including updated data on Child Care Deserts and fiscal strategies by Local Workforce Development Boards.

#### Learn more at

childrenatrisk.org/pavingthewaytoquality





Analysis of Texas Local Workforce Development Board Spending & Quality Investments

SEPTEMBER 2024

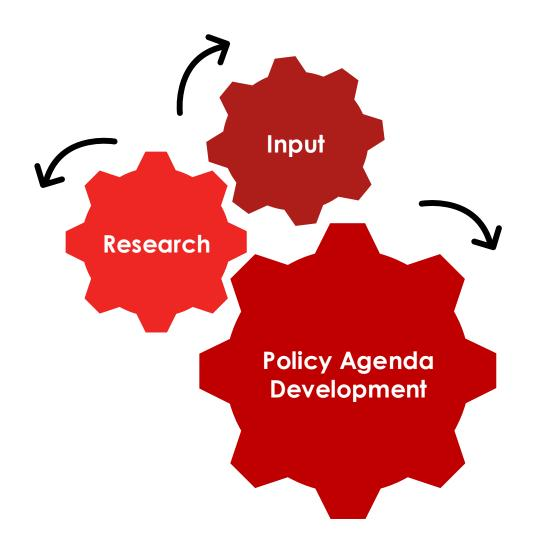




### Using Results in Advocacy Work

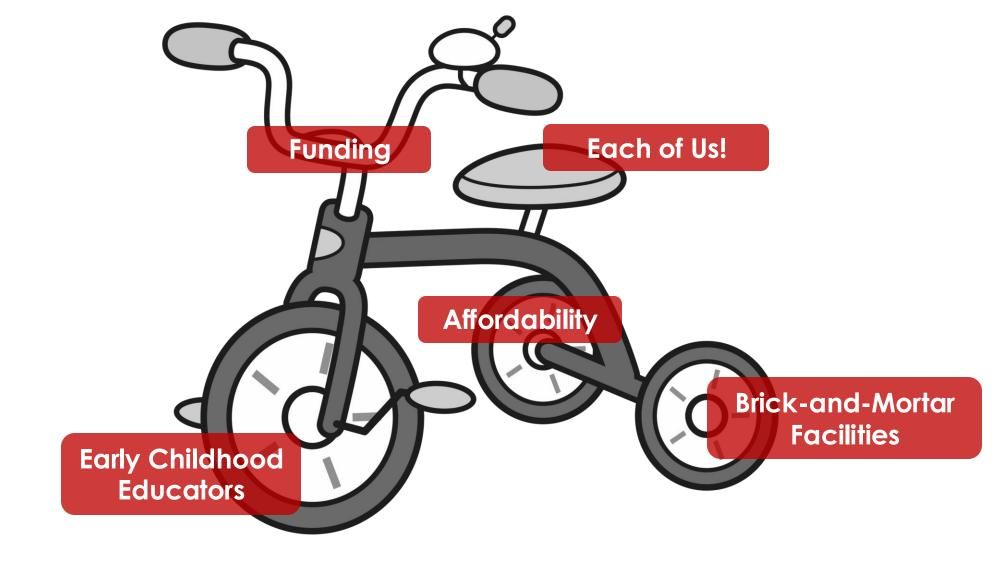


### **Preparing for Legislative Session**



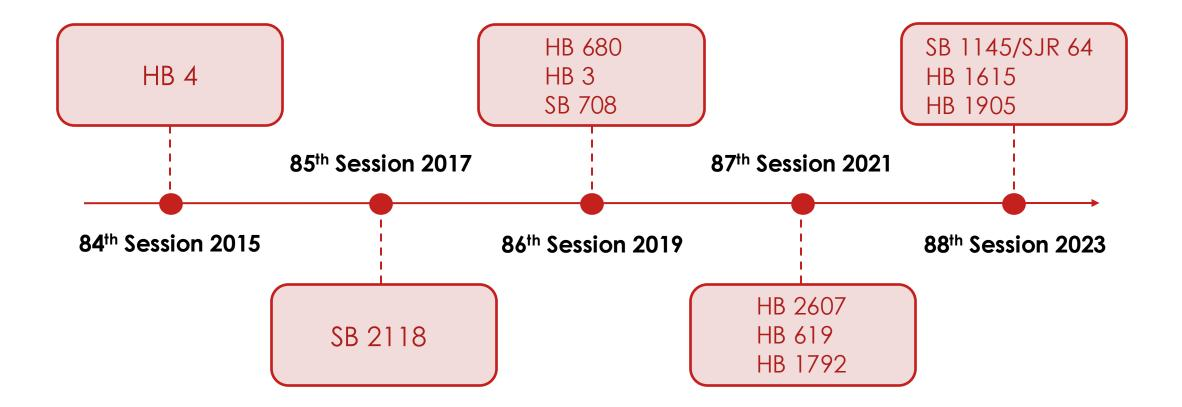


### The Trifecta for Success





#### A Look Back...





# Looking Towards the 89<sup>th</sup> Texas Legislature



#### Invest in child care through:

- Direct Care of Children
- Reimbursement
  Rates
- Child Care
  Supply Funding



Remove patchwork of local regulatory barriers that burden Texans who want to open family child care homes Prioritize incomeeligible child care employees for child care scholarships for their own children



Reduce administrative obstacles to develop publicprivate Pre-K partnerships



Consider **business tax incentives** for businesses supporting child care for employees



### Resources at childrenatrisk.org

#### PAVING THE WAY TO QUALITY





#### LEGISLATIVE DISTRICT ONE-PAGERS



Learn more at: childrenatrisk.org/legislative-district-ece SIGN UP FOR ACTION ALERTS







# Thank You!

#### Kim Kofron

Senior Director of Education CHILDREN AT RISK <u>kkofron@childrenatrisk.org</u>

#### Lyn Lucas

Associate Director of ECE CHILDREN AT RISK <u>Ilucas@childrenatrisk.org</u>



