

October 2024 Texas Tour

children at Risk



Our Mission



CHILDREN AT RISK serves as a catalyst for change to improve the quality of life for children through strategic research, public policy analysis, education, collaboration, and advocacy.

CHILDREN AT RISK - ECE Team



Mandi Kimball
Chief Government
Affairs Officer



Kim Kofron Senior Director of Education



Lyn Lucas
Assoc. Director of Early
Childhood Education



Susannah Young Senior Assoc. Director of PreK-12 Education



Martha Gonzales
Assoc. Director of Early
Learning Quality Network



Neomi Fletcher
Asst. Director of Early
Childhood Education



Jenn Meier
Asst. Director, Center for Social
Measurement and Evaluation



Prenatal-to-Three Collaborative



Child Care Property Tax Relief

Cities Adopted

- City of Austin
- City of Denton
- City of Dallas
- City of Fort Worth
- City of Houston
- City of San Antonio

- City of Arlington
- City of Kyle
- City of Weslaco
- City of Waxahachie
- City of El Paso

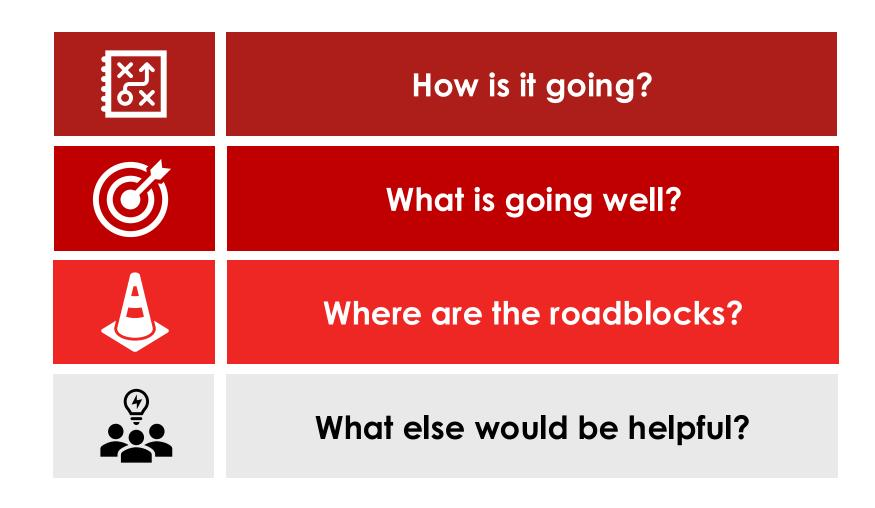
Counties Adopted

- Aransas County
- Dallas County
- Bexar County
- El Paso County
- Hays County
- Travis County
- Harris County

- Andrews County
- Jefferson County
- Knox County
- Milam County
- Potter County
- Tarrant County
- Medina County



Child Care Property Tax Relief





Child Care Deserts Data



1 in 10 children in America live in Texas

2.3M children under the age of 6 lives in Texas

1 in 10 children under 6 with low-income, working parents live in a child care desert





The Texas Early Childhood Ecosystem



ACCESS | 44% of all zip codes in Texas qualify as child care deserts for low-income children, meaning that 3x more children live in the zip code than the number of available child care slots. Children deserve equitable access to safe care that supports their health, learning, and development.

FAMILIES | In Texas, caring for an infant and toddler can cost 10-50% of many working families' annual earnings. According to federal recommendations, child care should cost no more than 7% of a family's income. Families need affordable care in their communities to be able to participate in the workforce.





EDUCATORS | According to the US Department of Treasury, **more than half qualify for at least one form of public assistance.** Early Childhood Educators deserve a living wage.



Overall Child Care Deserts

Texas Overall Child Care Deserts

1,065,952

Total Number of Seats

365

Overall Desert Zip Codes*



Subsidy Child Care Deserts

Texas Subsidy Child Care Deserts

114,372

Total Number of Subsidy Seats

859

Subsidy Desert Zip Codes*



TRS Child Care Deserts

Texas TRS Child Care Deserts

48,491

Total Number of TRS Seats

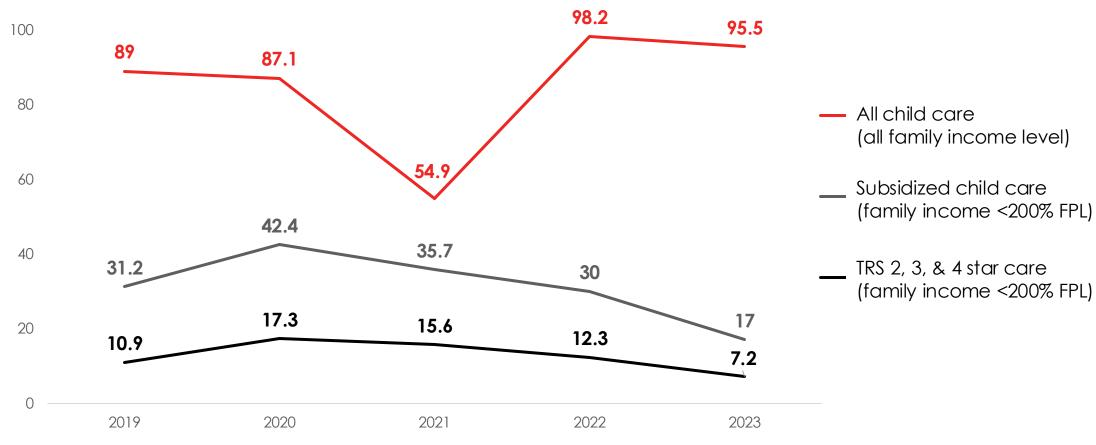
981

TRS Desert Zip Codes*



The Last 5 Years of Child Care Deserts in Texas

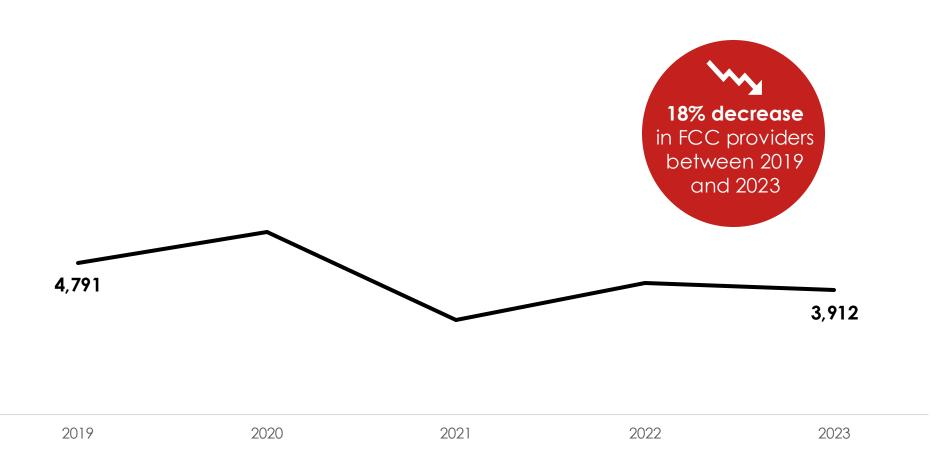
Number of Child Care Seats per 100 Working Families






Family Child Care Homes

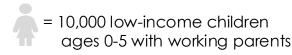
Registered and Licensed Family Child Care Homes, 2019-2023



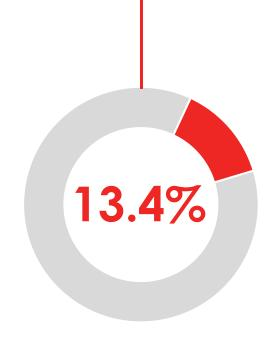


Number of Children Served with Funding versus Need





= children ages 0-5 served by TWC



Just over one in ten low-income children ages 0-5 with working parents receive subsidies for child care.



Child Care Funding Data




Paving the Way to Quality

CHILDREN AT RISK IS excited to present findings from the 2024 report, Paving the Way to Quality. This milestone research highlights trends in child care funding across Texas, including updated data on Child Care Deserts and fiscal strategies by Local Workforce Development Boards.

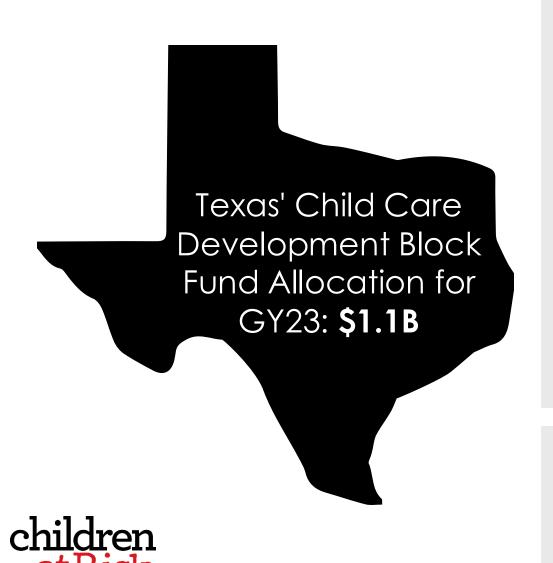
Learn more at childrenatrisk.org/pavingthewaytoquality







Child Care Funding



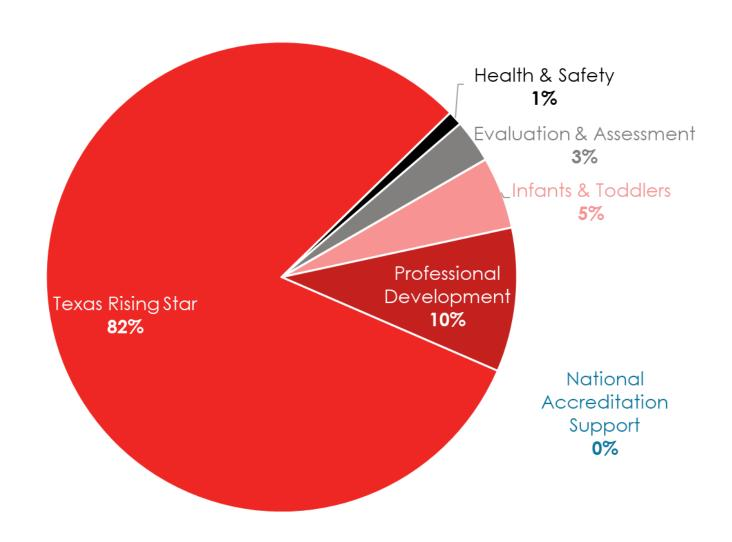
Federal Rules Require That:

- No less than 70% of funds can be used for direct care;
- No less than **9%** for **quality initiatives**;
- No less than 3% for infants & toddlers quality initiatives; and
- No more than 5% for administrative activities.

Texas State Match:

- \$34M (3%)

Statewide Spending of Quality Improvement Dollars





Statewide Spending of Quality Improvement Dollars





Statewide Spending Allocated to Texas Rising Star Supports











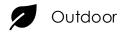




Statewide Spending Allocated to Infants & Toddlers

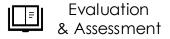





















Northeast Texas







Concho Valley





Golden Crescent









Panhandle

Statewide Spending Allocated to Professional Development







CDA Support





College Scholarships



Apprenticeships



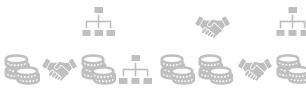


Statewide Spending Allocated to Other Activities









Brazos Valley

Deep East Texas

Golden Crescent

South Texas

Coastal Bend

Texoma Cameron

Central Texas

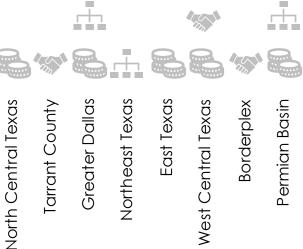
Gulf Coast



South Plains

Panhandle

North Texas



















Concho Valley

Heart of Texas

Capital Area

Rural Capital Area

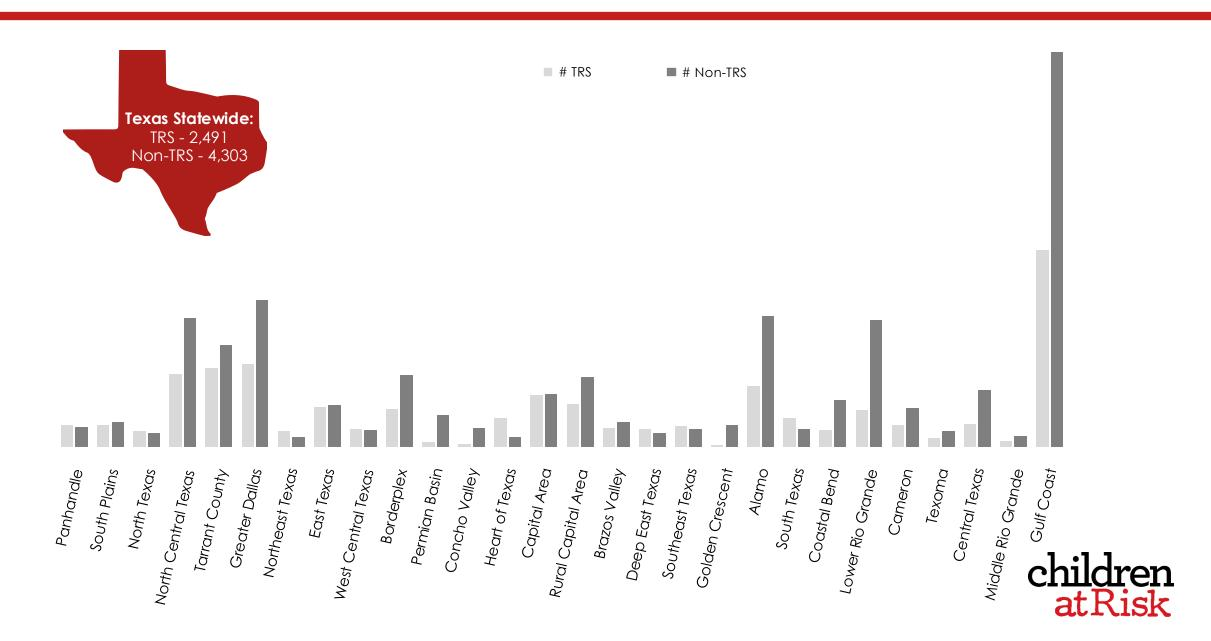
Southeast Texas

Alamo

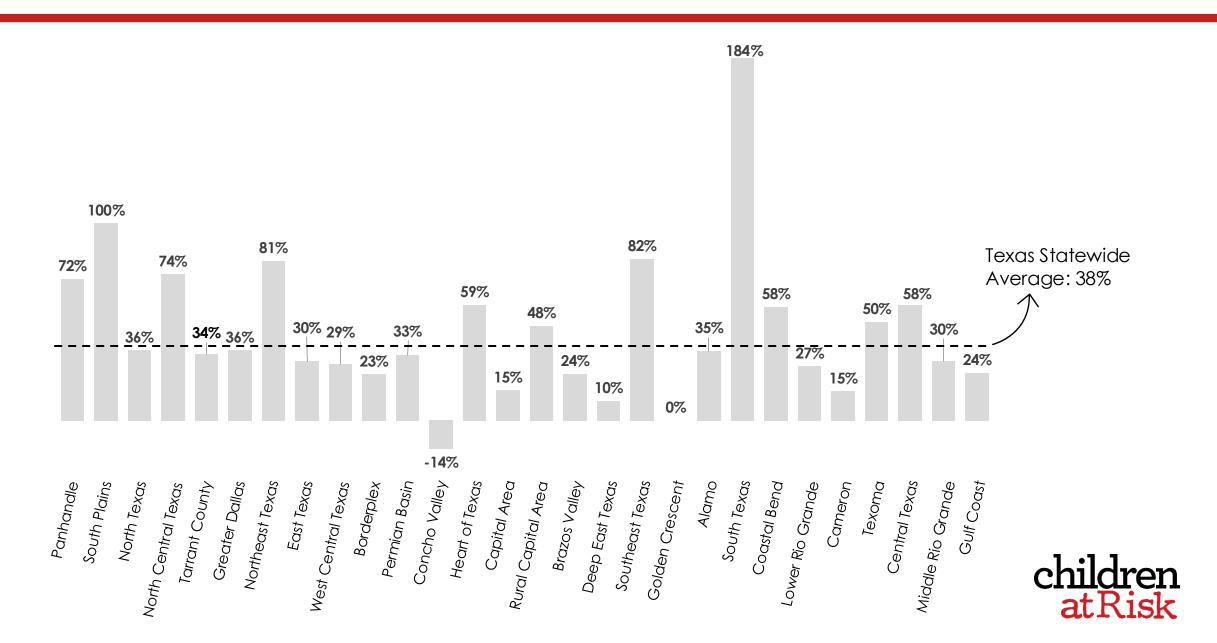
ower Rio Grande

Middle Rio Grande

TRS versus Non-TRS Subsidy Providers by LWDB



Percent Change in TRS Participation from 2022 to 2023



Paving the Way to Quality Recommendations

Recommendations for Local Communities



- I. Ensure LWDB **funds are utilized effectively** and spent on **quality improvements needed** in their communities.
- II. Consider additional **local incentives** to **increase overall provider participation** in the TRS system.
- III. Focus on **collaboration with non-traditional partners** to address service gaps and better support both center based and family child care providers.

Recommendations for the Texas Legislature



- I. Invest in child care through:
 - Reimbursement rates
 - Additional funding to serve more children (waitlist)
 - Supply Building Grants
- II. Support increase in **Family Child Care** providers

Recommendations for Texas Workforce Commission



- I. Enhance consistency and transparency by **improving guidelines and resource allocation** for LWDBs.
- II. Promote statewide collaboration by encouraging LWDBs to share best practices and work together to improve quality and access.




Paving the Way to Quality

CHILDREN AT RISK IS excited to present findings from the 2024 report, Paving the Way to Quality. This milestone research highlights trends in child care funding across Texas, including updated data on Child Care Deserts and fiscal strategies by Local Workforce Development Boards.

Learn more at childrenatrisk.org/pavingthewaytoquality



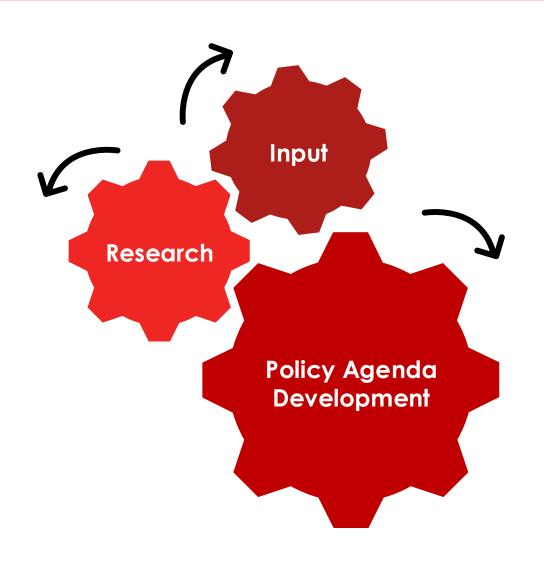




Using Results in Advocacy Work

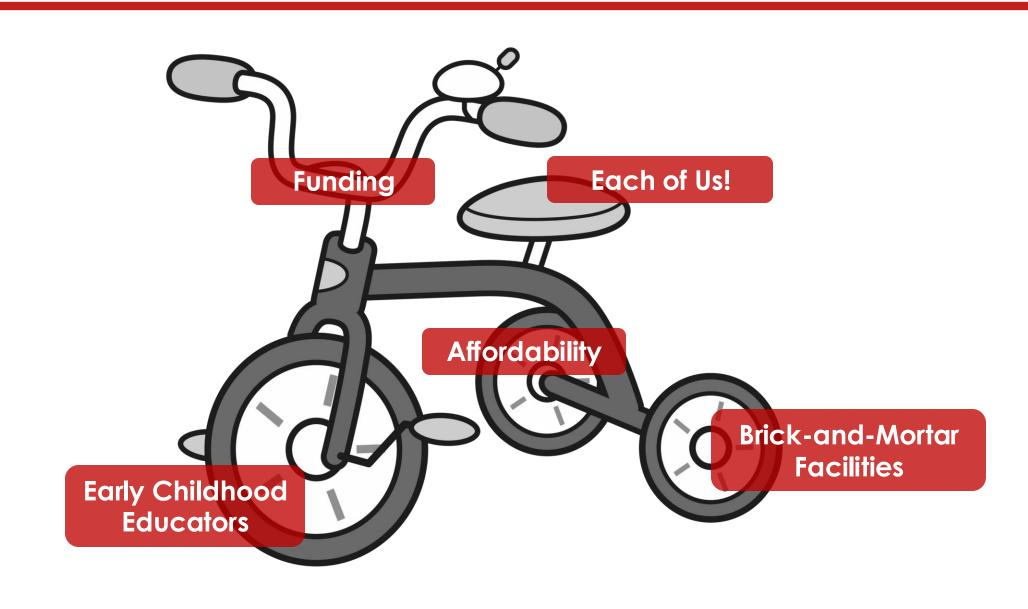


Preparing for Legislative Session



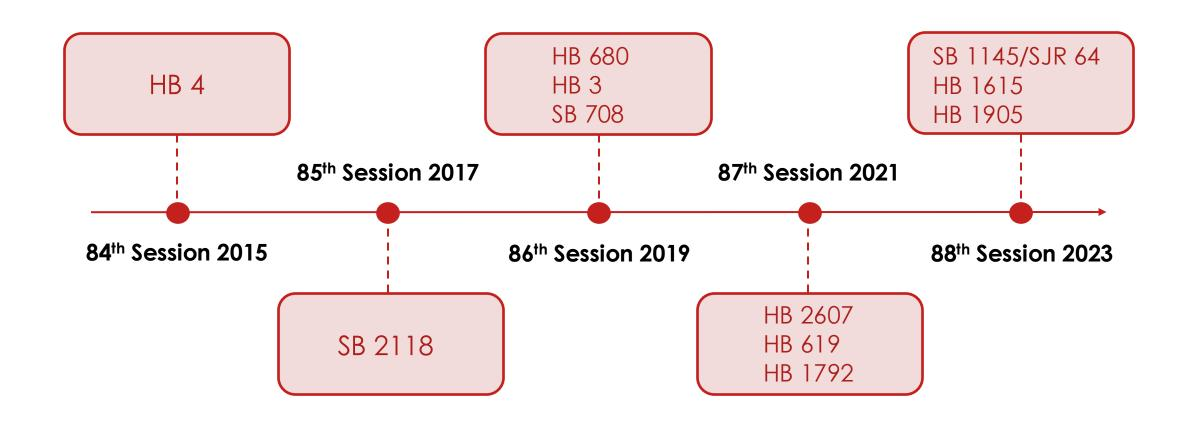


The Trifecta for Success





A Look Back...





Looking Towards the 89th Texas Legislature



Invest in child care through:

- Direct Care of Children
- Reimbursement Rates
- Child Care
 Supply Funding



Remove patchwork of local regulatory barriers that burden Texans who want to open family child care homes



Prioritize incomeeligible child care employees for child care scholarships for their own children



Reduce
administrative
obstacles to
develop publicprivate Pre-K
partnerships



Consider business tax incentives for businesses supporting child care for employees



Resources at childrenatrisk.org

PAVING THE WAY TO QUALITY



Learn more at: childrenatrisk.org/pavingthewaytoguality

LEGISLATIVE DISTRICT ONE-PAGERS



Learn more at: childrenatrisk.org/legislative-district-ece

SIGN UP FOR ACTION ALERTS



Learn more at: childrenatrisk.org



Thank You!

Kim Kofron

Senior Director of Education CHILDREN AT RISK kkofron@childrenatrisk.org

Lyn Lucas

Associate Director of ECE CHILDREN AT RISK <u>llucas@childrenatrisk.org</u>



